## International Journal of Research in Engineering and Science (IJRES)

ISSN (Online): 2320-9364, ISSN (Print): 2320-9356 www.ijres.org Volume 9 Issue 7 || 2021 || PP. 62-67

# Analysis and Design of G+ 10 Apartments Building Using Staad Pro

Aswathy p.v<sup>1</sup>, Enokolla sunil<sup>2</sup>, Sahya A vinod<sup>3</sup>, S.B. Harikrishna<sup>4</sup>, D. Radhakrishnan<sup>5</sup>

<sup>1</sup>B.Tech Department of civil Engineeing, Kuppam Engineering College, Kuppam <sup>2</sup> B.Tech Department of Civil Engineering, Kuppam Engineering College, Kuppam <sup>3</sup> B.Tech Department of Civil Engineering , Kuppam Engineering College , Kuppam <sup>4</sup> B.Tech Department of Civil Engineering Kuppam Engineering College, Kuppam <sup>5</sup>Assistant Professor Department of Civil Engineering, Kuppam Engineering College, Kuppam Corresponding Author", Sahya A Vinod

### Abstract

The aim of this paper is to determine as a equal to this an attempt is made to analyze Multistoried building by using a software package STAAD Pro For analyzing a multi storied building one has to consider all the possible ladings and see that the structure is safe against all possible loading conditions. STAAD Pro stands for Structural Analysis and Designing program. The main objective of this project is to analyze and design a (G+10) multi-storey building using STAAD Pro.

Keywords: STAAD PRO, AUTO CAD MULTI-STOREY BUILDING, DESIGN AND ANALYSIS.

Date of Submission: 06-07-2021 Date of acceptance: 19-07-2021

#### INTRODUCTION I.

A Structure can be defined as a body with can resist the applied load without appreciatable deformation. Civil engineering structure are created to serve some Specific Function like human habitation ,transportation ,bridges ,storage , etc.. In a safe and economical way. A structure is assemblage of individual element like pinned element (truss element), beam element, column, shear wall slab cable arch. Structure is concerned with the planning .Designing and construction of structure. Structure analysis involves the determination of the force and displacement of the structure of component of a structure. Design process Involves the selection and detailing of the components that make up the structural system. The main object of reinforced concrete design is to achieve a structure that will result in a safe economical solution.

- Slab Design
- Beam Design
- Column Design

# 1.1 Stages in structural design:

The process of structural design involves the following stages:

- Structural planning, computation of loads,
- Method of analysis, member design and detailing,
- Drawing and preparation of schedules.

### 1.2 Scope of this study:

- i. To understand basic principles of the structure using IS codes. To analyses the structural details of the
- ii. To understand the design parameter of the beams, slab, column, Staircase and other structural entities.
- To prepare the 3D model of the structure by use of the software for detailed design and analysis.
- To design G + 10 residential building using STAAD pro Software in order to design and analysis the building to its maximum accuracy and economic value.
- The main aim is to analysis and design the multi stored building by using this two software.

62 | Page www.ijres.org

#### 1.3 Objective of this study:

- Generate structural framing plan.
- Creating model in STAAD PRO.
- Application of loads on the member.
- Analysis of the structure.
- Design of the structure (manual design).

#### II. NTRODUCTION OF STAAD PRO

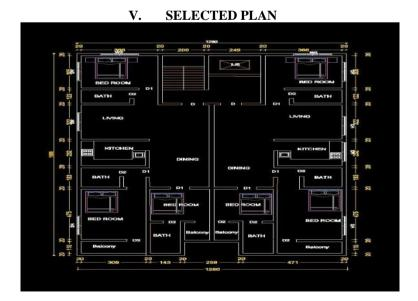
STAAD PRO is one of the most widely used structural analysis and design software products worldwide. It supports over 90 international steel, concrete, timber & aluminum design codes. It can make use of various forms of analysis from the traditional static analysis to more recent analysis methods like p-delta analysis, geometric non-linear analysis, Pushover analysis (Static-Non Linear Analysis) or a buckling analysis. It can also make use of various forms of dynamic analysis methods from time history analysis to response spectrum analysis. The response spectrum analysis feature is supported for both users defined spectra as well as a number of international code specified spectra.

### III. AUTO CAD

Auto CAD is powerful software—licensed by auto desk. The word auto desk—company and cad stands for computer aided design. Auto CAD is used for drawing different layouts, details, plans, elevation, section, and different section can be shown in auto cad. It's very useful—software—for civil, mechanical, and also electrical engineer this important of this software make every engineer a compulsion to learn this—software's. We used Auto CAD for drawing the plan, elevation of a residential building. We also used Auto CAD—to show the reinforcement details and design Details of a stair case. Auto CAD is very easy software to learn and much user friendly for anyone to handle and can be learn quickly learnig of certain commands is required to draw in AutoCAD.

#### IV. MODEL SPECIFICATIONS

TYPE OF STRUCTURE	RCC FARMED STRUCTURE
TYPE OF FOOTING	TRAPEZOIDAL FOOTING
EACH STOREY HEIGHT	3M
WALL THICKNESS	230MM
SLAB THICKNESS	120MM
CONCRETE	M20
STEEL	Fe 415
SBC OF SOIL	250 KN/M2
PLINTH BEAM DEPTH	600MM



www.ijres.org 63 | Page

# VI. ANALYSIS AND DESIGN OF G+ 10 APARTMENTS BUILDING USING STAAD PRO

6.1 The modeling analysis is done in the STAAD PRO

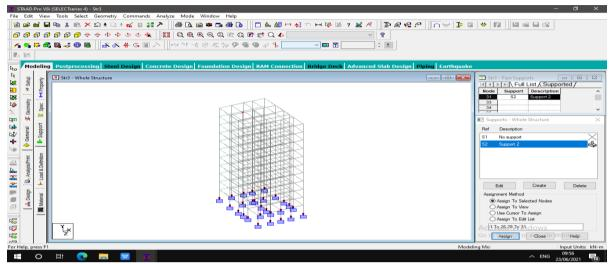


Fig 1 3D modeling view

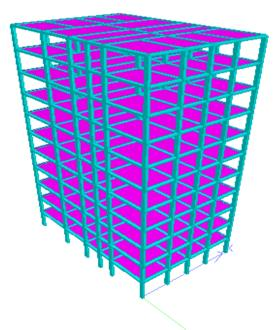


Fig2 . 3D rendering view

www.ijres.org 64 | Page

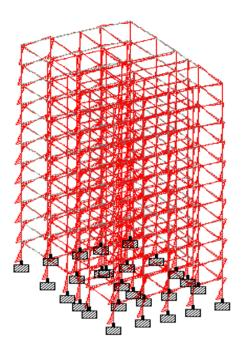


Fig3 .Bending moment diagram

Load 7 : Bending Z

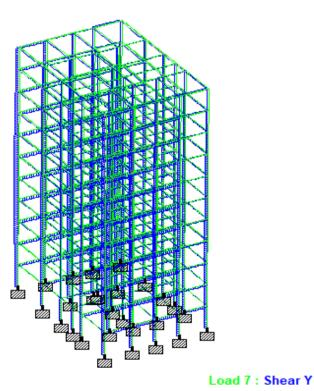


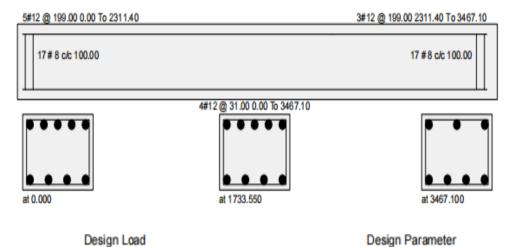
Fig4 .Shear force diagram

www.ijres.org 65 | Page

#### **DESIGN OF BEAM** VII.

In each floor there are totally 92 beams which comprises of both singly reinforced and doubly reinforced beams. Beam size of 450mmX600mm is constant throughout the floor and the stirrups provided for all the beams are 2-Legged-8mm diameter bars at 200mm c/c.

Design Code: IS-456



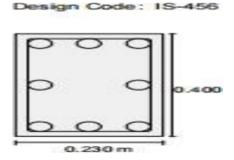
Design Load

Fy(Mpa)	415.000000
Fc(Mpa)	30.000000
Depth(m)	0.230000
Width(m)	0.300000
Length(m)	3.467099

Mz(Kn Met)	Dist.et	Load
26.180000	3.500000	5
-28.990000	0.000000	5
-7.740000	3.500000	1

Fig.6 Beam design

#### VIII. **DESIGN OF COLUMN**



Design Load

Design Results

Load	1
Location	Long Col
Pu(Kns)	55.990002
Mz(Kns-Mt)	15.640000
My(Kns-Mt)	13.430000

Fy(Mpa)	415
Fc(Mpa)	30
As Reqd(mm²)	1549.000000
As (%)	1.748000
Bar Size	16
Bar No	8

Fig7. Design of column

www.ijres.org 66 | Page

#### IX. CONCLUSION

Planning, analysis and design of G+10 multi-storey residential building was done. It's a G+10 storied building with parking in the basement and the rest of the floors are occupied with apartments. All the structural components were designed using Auto CAD. The analysis and design were done according to standard specifications using STAAD Pro for static and dynamic loads. The dimensions of structural members are specified and the loads such as dead load, live load, floor load seismic load, wind load and earthquake load are applied. Deflection and shear tests are checked for beams, columns and slabs. The tests proved to be safe. Hence, I conclude that we can again more knowledge in practical work when compared to theoretical work.

#### REFERENCE

- [1]. IS 875 (Part 1) 1987 for Dead Loads, Indian Standard code of Practice for Design Loads (Other Than Earthquake) For Buildings and Structures, Bureau of Indian Standards, Manak Bhavan, 9 Bahadur Shah Zafar Marg, New Delhi 110002.
- [2]. D.Ramya, A.V.S.Sai Kumar" Comparative Study on Design and Analysis of Multi strayed" 4(10), 125–130, IJESRT, Oct2015.
- [3]. Isha Bedi, Girish Sharma, Abhishek Gupta "Comparative study of RCC Frame Structures using STAAD Pro" 167–175, ICITSEM, Sep2017.
- [4]. Prashanth P, Anshuman S, PandeyR K Arpan Herbert "Comparison of design results of a Structure designed using STAAD Software" 2(3), 869-875. ICJSE, 2012.
- [5]. Manikanta K V, Venkateswarlu D "Comparative Study On Design Results Of A Multi-Storied Building Using STAAD Pro
- [6]. Kulkarni T, Kulkarni S, Algur A, & Kolhar M "Analysis and Design of High Rise Building Frame Using STAAD Pro" 2319–2321, IRJET, Jun2016.

www.ijres.org 67 | Page