Study of sugar mill effluent and its impact on sunflower seed germination and growth (Helianthus annuus L.)

Sekar Manikandan¹. Sampantham sasikumar². Pandu Thamizhiniyan³

Guest Lecturer Department of Botany AAGAC Attur, Salem Tamil Nadu Guest Lecturer Department of Botany .L.N.Government college.Ponneri Thiruvallur. Professor, Department of Botany (wing DDE) Annamalai University Email: manisekar041135@gmail.com

Abstract

The sugar industry is a significant agricultural sector in India, and it contributes significantly to water pollution by discharging a lot of wastewater into bodies of water, harming plants and other living things. The impact of various concentrations (control, 10, 25, 50, 75, and 100%) of sugar mill effluent on the seed germination behaviour of sunflower (Helianthus annuus L) was examined in the current experiment, which included physico-chemical investigations of the effluent from the E.I.D. Parry Sugar Mill. The morphological parameters including seed vigour index, tolerance index, percentage of phytotoxicity, shoot length, root length, fresh weight, and dry weight of seedlings were calculated. The findings of the sugar mill effluent studies revealed some parameters such as PH, EC, acidity, TDS, TS, BOD, COD, sulphate, magnesium, nitrogen, zinc, iron, and copper. lead, manganese and oil and grease exceeded the permissible limit compared to Tamil Nadu Pollution Control Board (TNPCB) and then germination and growth parameters increased in lower (10%) concentration of sugar mill effluent and this morphological parameters gradually decreased with increasing effluent concentration. Sugar mill effluent with a lower concentration (10%) can be applied for irrigation. **Keywords**

Sunflower, Germination, Physico- chemical analysis Phytotoxicity and sugar mill effluent

Date of Submission: 01-03-2023

Date of acceptance: 11-03-2023

I. Introduction

Environmental deterioration is one of the most serious issues confronting the globe today. Industrialization is the primary cause of environmental pollution. While it is critical for developing countries, it also emits hazardous components into the environment. Industry has a significant impact on water because of the large amounts of wastewater poured into bodies of water. It is harmful to plants and other living things, and it affects the physicochemical properties of water. In reality, garbage generated by numerous human activities, especially industrial waste has become one of the leading sources of water body contamination. Human-induced activities can alter the natural source of contaminants and also initiate pollution load in the receiving water bodies (Whittemore et al. 1989). The corrosion of groundwater quality affects its usage for domestic, agriculture and industrial activities (Brindha and Elango 2012; Selvakumar et al. 2014). Approximately, one-third of death and 80% of diseases in the developing nations are caused by the drinking of contaminated water (WHO 2004). Industries are categorized into three types such as Red (high polluting industry), Orange (polluting industry) and Green (moderately or non-polluting industry) based on produced hazardous wastes into environment by Ministry of Environment and Forests, India. Industries are huge amount of waste water release into nearby water bodies and it affects the nature of water (Sundaramoorthy et al. 2006). Sugar mill is coming under red category and is one of the vital agro-based industries in India and is notably answerable for creating substantial impact on rural economic system but it released large amount of effluents at some stages in sugar manufacturing. It contained excessive degree of organic pollution and affected environment (Saranraj and Stella 2012). The enormous quantity of effluent release into water bodies with partially or without any treatment from sugar industry (Borole and Patil 2004). Nowadays, the discharged effluent is one of the main problems to be faced in the future with increased disagreeable effects (Moazzam et al. 2012). It has also been reported that high amount of pollutants present in the sugar mill effluent. It changed the normal water condition and caused adverse effects on living organisms (Ayyasamy et al. 2008). Agricultural land (sq. km) in India was reported at 1790451 sq. Km in 2020, according to the World Bank collection of development indicators, compiled from officially recognized sources. India - Agricultural land (sq. km) - actual values, historical data, forecasts and projections were sourced from the World Bank on March of 2023.Water is essential for agriculture and all living organisms. A large amount of water is utilized for irrigation, yet water scarcity has resulted in increased water demands. As a result,

farmers used waste water for irrigation, which is an alternative source of water scarcity. Sugar mill produced large amount of wastewater during sugar production and discharged into nearby water bodies (Ezhilvannan et al. 2011). Sugar mill effluent had more quantity of BOD, COD, dissolved solids and suspended solids. Further to that, the excessive amount of chlorides, sulfates, nitrates, calcium, magnesium and some traceable amount of heavy metals inclusive of zinc, copper and lead were presented in this effluent that effluent used for the irrigation of surrounding farmers. The effluent harm full affects the plant growth as well as soil fertility while used for irrigation (Kumar and Chopra 2010; Jagannathan et al. 2014). Soil was highly contaminated when untreated effluent was used for irrigation which contained high organic compounds and heavy metals (Salem et al. 2000; Sebastiani et al. 2004; Singh and Bhati 2005). This effluent contains high quantity of nutrients that have the potential for use in agriculture. So, the effluent reduces the fertilizer and scar- city of water and it includes wealthy in numerous plant nutrients (Kumar and Chopra 2012).Sunflower oil is the non-volatile oil compressed from sunflower (Helianthus annuus) seeds. Sunflower oil is commonly used in food as frying oil, and in cosmetic formulations as an emollient. The world's largest sunflower oil producers now are Russia, Ukraine and Argentina. One of the primary reasons for the growing popularity of sunflower oil is its impressive fatty acid content and has oleic acid (omega-9) and linoleic acid (omega-6) which are the predominant monounsaturated and polyunsaturated fats (Skorić et al. 2008).

Sunflower (*Helianthus annuus L.*) belongs to family Asteraceae is commonly cultivated in throughout the India. Sunflower flowers are very attractive colour in nature. These fatty acids reduce the LDL cholesterol and total cholesterol, decreasing the chances of coronary artery diseases (Chowdhury *et al.* 2007). Phytosterols have been found in high amounts (270-289 mg/100gm) in sunflower oil which are efficient in reducing cholesterol, increasing immunity and reducing the risk of colon cancer (Phillips *et al.* 2005).Seed germination is a critical stage that ensures reproduction and controls the dynamics of plant populations. So, it is an important test of probable crop productivity (Radosevich et al. 1997). The analysis of sugar mill effluent and its impact on sunflower seed germination and growth is the focus of the current study (*Helianthus annuus L*).

II. Materials And Methods

Collection of effluent

The effluent samples were collected in plastic containers from the E.I.D Parry Sugar Mill's outlet at Nellikuppam, Taluk, Cuddalore District, Tamil Nadu, India. This sugar industry can be found at Latitude: 10.25278. The longitude is 78.9634690E. The effluent was transported to the Ecology Laboratory, Department of Botany, and refrigerated at 4 °C for future use.

Seed collection

Sunflower seeds were procured from Tamil Nadu Agricultural University (TNAU), Coimbatore, Tamil Nadu, India.

Analysis of sugar mill effluent

The collected sugar mill effluent sample was analysed for their various physico-chemical properties in Ecology Laboratory, Department of Botany, Annamalai University as per the routine Standard methods mentioned in APHA (2005).

Preparation of different concentrations of effluent

The wastewater sample taken from the sugar mill industry's outflow was processed as 100% pure raw effluent. As necessary, fresh preparations of various concentrations of sugar mill effluent10, 25, 50, 75, and 100% were made using distilled water (Lakshmi and Sundaramoorthy 2000). They were employed in germination research. Control: Distilled water

10% :10 ml effluent +90 ml water

25% :25 ml effluent +75 ml water

- 50% :50 ml effluent + 50 ml water
- 75% :75 ml effluent + 25 ml water

100% : Raw effluent

Germination studies

The healthy and uniform sized Sunflower seeds were selected and surface sterilized with 0.1% HgCl₂ for 2 min and then thoroughly washed with tap water. Fifty seeds were placed equidistantly in plastic cups filled with 100 g sterilized soil (clay + sand (1:1)). The seeds were irrigated with equal quantity of different concentrations of effluent and the seeds irrigated with distilled water were treated as control. Three replicates were maintained for each treatment including control. The germination percentage, shoot length, root length,

seedling fresh weight and seedling dry weight (Milner and Hughes 1968; Sundaramoorthy et al. 2006 Sajani and Muthukkaruppan 2011) were taken and recorded on the 15th day seedlings. The values of seed vigour index, Tolerance index and percentage of phytotoxicity were also calculated.

Germination percentage

The number of seeds germinated in each concentration was counted on the 15th day and the germination percentage was calculated using the following formula.

Number of seeds germinated

Germination percentage = ------ × 100

Total numbers of seeds sown

Shoot and root length (cm/seedling)

Five seedlings were taken from each treatment and their shoot length and root length were measured by using a cm scale and these values were recorded.

Fresh weight (g/seedling)

Five seedlings were collected from each treatment and their fresh weights were measured with the help of an electrical single pan balance.

Dry weight (mg/seedling)

The same seedlings used for fresh weight were kept in hot air oven at 80 °C for 24 h. Then, the seedlings were taken from the oven and kept in desiccators for some time. Their dry weights were taken using an electrical single pan balance.

Vigour index

Vigour index of the seedlings was calculated using the formula proposed by Abdul-Baki and Anderson (1973). Germination percentage

Vigour index = ----- × 100

Length of seedling

Tolerance index

Tolerance index of the seedling was calculated using formula proposed by Turner and Marshal (1972).

Mean length of longest root in treatment

Tolerance index	=		$\times 100$
-----------------	---	--	--------------

Mean length of longest root in control

Percentage of phytotoxicity

The percentage of phytotoxicity of effluent was calculated using the formula proposed by Chou et al. (1978).

		Radicle length of control- Radicle length of test	
Percentage of phytotoxicity	=		$\times 100$

Mean length of longest root in control

Statistical analysis

The experiment was repeated three times and data recorded each time were assembled for statistical analysis to deter- mine the significance of variance (P \setminus 0.05). For comparison of treatment means, standard errors were computed using SPSS (16.0) and Microsoft Excel programme.

III. Results and discussion

Physico chemical analyses of sugar mill effluent are given in Table 1.The evaluation of sugar mill effluent confirmed that it is acidic in nature and dull white in colour with decaying molasses smell. Colour is vital role of an aquatic ecosystem and it affects photosynthesis. Colouration reduced the some other parameters such as temperature DO and BOD, etc., and it also reduced to the decomposition of substances by microbes (Ingaramo et al. 2009; Buvaneswari et al. 2013; Saurabh and Shailja 2014). Decomposition of organic matter under anaerobic condition produced various sulphides, particularly ferrous sulphide which is caused for colour of the effluent. This is the most common gas and it simply soluble in water, colourless and inflammable, however, highly toxic. Some other gases, such as carbon dioxide, nitrogen, etc., from decomposition of organic compounds are responsible for odour of effluent. This is in conformity with the earlier finding of Vijavaragavan et al. (2011) and Rathore et al. (2000). In the present investigation, the pH value of the sugar factory effluents was 4.04, which is acidic in nature. pH is very important factor for ecosystems that serve as an index for pollution. It is an indicator for the sustainability for the aquatic organ- isms. The normal pH is changed in the ecosystem which can affect living organisms. Various ions are present in the effluent and it directly related with pH of the effluent. The reaction among effluent flowing from open drainage system with the soil has direct relevance to pH of the effluent. The pH was acidic in nature because of the use of phosphoric acid and sulphuric acid during the clarification of sugar- cane juice (Ayyasamy 2008). The sugar mill effluent contain high level of EC (4745 Mm/h) which has a harmful affect to living organisms of the ecosystem. The temperature plays a major role in aquatic environment which is very high in sugar mill effluent (36 $^{\circ}$ C) that has a lethal effect on the diversity of the aquatic environment. Normally, the organisms present in aquatic conditions rapidly grow at a temperature in the range of 20-27 °C (Ezhilvannan et al. 2011). The increased temperature may accelerate the rate of chemical reaction and chemical changes in the aquatic condition (Shiva Kumar and Srikantaswamy 2015). In agriculture irrigation has agree able limits of temperature are 40 °C. So, this sugar mill effluent has suitable temperature for irrigation It contained considerable amounts of SS (180 mg/l), chloride (314 mg/l), fluoride (1.88 mg/l), calcium (124.8 mg/l). Suspended particles are present in the water bodies which affect the light intensity of aquatic and it impact the turbidity and transparency of water bodies. The TDS and TS of sugar mill effluent were 3725 and 3905mg. The findings were also in accordance to Borole and Patil (2004, Vinod and Chopra (2014a, b). Dissolved solids were in the form of colloidal substances which dissolved in effluent. The rate of dissolved colliding particles is referred to collision and the pH affected dissolved rate of collision in the effluent. Dissolved and non-dissolved substances called as total solids and it composed of carbonates bicarbonates, chlorides, sulphates, nitrates, Ca, Mg, Mn, organic matter, silts and other particles which caused pollution of water bodies. It affects the intensity of light and living organisms (Poddar and Sahu 2015). BOD is an important parameter that indicates the magnitude of water pollution, by the oxidizable organic matter and the oxygen used to oxidize inorganic material such sulphides and ferrous ions. Present investigation showed that the effluent hashigh value of BOD (3480 mg/l) and COD (7880 mg/l). The chemical kinetic factor like temperature, pressure can affect the BOD reaction. BOD indicates of water pollution caused by oxidation of organic substances. It is one of the valuable parameter of the water quality. It is clear from the data that COD of effluent exceed the TNPCB limit. The high COD value is because of the presence of excessive amount of organic wastes. Saranraj and Stella (2012) analysed various parameters of sugar mill effluent and they have recorded the high COD value. The COD test determines the required amount of oxygen for oxidation of organic substances by chemical oxidant. The strong oxidizing agents should be oxidized completely all organic substances except some other substances of effluent in acidic condition. The BOD and COD tests are used in indication of toxic conditions and the presence of biologically resistance substances in the sugar mill effluent (Malik et al. 2014; Poddar and Sahu 2015). High amount of magnesium (286 mg/l), sulphate (290.88 mg/l), nitrogen (1250 mg/l), oil and grease (19 mg/l) and the toxic heavy metals such as zinc (0.89 mg/l), iron (16 mg/l), copper (0.420 mg/l), lead (0.52 mg/l) and manganese (0.068 mg/l) were recorded in the collected sugar mill effluent sample. Besides the metals, oil and grease were used in sugar mill for various processes. It influenced the temperature, pH, BOD, COD, DS and TS of the effluent. It affected all living organisms of aquatic and terrestrial ecosystems. Similar findings were recorded and reported by Rathore et al. (2000), Lakshmi and Sundaramoorthy (2000), Borole and Patil (2004). Seed germination and seedling growth are vital for continuation of plant life and they are extremely vulnerable to environmental stress. Since germination is the first physiological process, several growth parameters such as percentage of germination and ultimately growth and yield of the crops are taken as criteria to assess the degree of pollution (Mishra and Pandey 2002). In the present investigation, the effects of different concentrations of sugar mill effluent on seed germination of

Sunflower (*Helianthus annuus L.*) were reported. The highest values of seed germination percentage were recorded at 10% of sugar mill effluent concentration and the lowest values of germination percentage were recorded at 100% of sugar mill effluent concentration (Fig. 1). The increase in germination percentage over control at lower concentrations (10%) indicates the stimulation of physiologically inactive seeds of the lot by the effluent treatment as reported by Vinod (2014), Vaithiyanathan et al. (2014) and Suresh et al. (2014). The favourable amount of nutrients may be presented in lower concentration of sugar mill effluent. It created good environmental condition for seed germination then the seed of the nutrient present in the effluent. The lower concentration of effluent had many nutrients such as nitrogen, phosphorous, etc. which might have promoted the plant growth as suggested by Augusthy and Annsherin (2001). At the same time, the higher concentrations of sugar mill effluent inhibited the germination of Sunflower. Large amount of organic and inorganic substances presented in higher concentration of sugar mill effluent which adversely affected the seed germination because of the higher salt content which caused change of osmotic pressure outside of the seed. It decreased water absorption of the seed and then inhibited the seed germination (Adriano et al. 1973).

The highest shoot length root length (6.54 cm/seedling), fresh weight and dry weight were observed in lower concentration (10%) of sugar mill effluent and the lowest shoot length, root length fresh weight and dry weight were observed in higher concentration (100%) of sugar mill effluent (Figs. 2,3and 4). The highest vigour index and tolerance index of seedlings were observed in 10% of effluent treated seedling and lowest vigour index and tolerance index were observed in 100% of effluent (Figs. 5,6and7). Percentage of phytotoxicity level was high (0.65%) at 100% of effluent treated seedling (Fig. 8). Seedling growth and development are essential processed of life and propagation of plant species. They continuously depend on the external environment. Presence of various pollutants in lower concentrations of sugar mill effluent (at 10%) increased the growth and development. These observations are in conformity with Lakshmi and Sun daramoorthy (2000), Saxena and Madan (2012), Ali et al. (2012) Malik et al. (2014). Higher concentrations of sugar mill effluent inhibited the root and shoot length of seedlings. It contained large amount of DS and SS which interfered and decreased the absorption of some other nutrients. The interference of heavy metals decreased the root and shoot length of the plant might be due to the affect of physiological processes of plant and it also involved in inhibition of enzyme activities, affected the nutrition, water imbalance and alternation of hormonal status changed the membrane permeability (Sharma and Dubey 2005). The fresh and dry weight of seedlings increased at 10% of sugar mill effluent concentration while decreased at higher concentration of sugar mill effluent. Some amount of nutrients and trace elements may be needed for seeds. These nutrients also presented in the effluent and it is important for plant growth. The lower concentration of sugar mill effluent contained required amount of nutrients presented which developed the growth of seedlings as well as fresh and dry weight of the seedlings. The required amount of various chemicals presented in the lower concentration of sugar mill effluent which promoted the plant growth (Lakshmi and Sundaramoorthy 2000; Siva Santhi and Suja pandian 2012). The higher concentrations of sugar mill effluent minimized the fresh weight and dry weight of seedlings. The decrease of seedlings weight may be due to the poor growth of seedlings under the higher concentrations of effluent irrigation.

S.No	Properties	Raw effluent	Tolerance limits Colourless
1.	colour	Dull white	
2.	odor	Decaying	
3.	рН	4.04	5.5-9.0
4.	Electrical	4744 Mm/h	-
5.	conductivity (EC) Temperature (°C)	36.0	40.0
6.	Acidity	1340.0	-
7.	Suspended solids	180.0	200
8.	Total dissolved solids	3725.0	200
9.	Total solids	3905.0	2100
10.	BOD	3480.0	30
11.	COD	7880.0	250
12.	Chloride	314.0	600
13.	Sulphate	290.88	12
14.	Magnesium	286.0	100
15.	Phosphorous	7.2	10
16.	Nitrogen	1250	600
17.	Fluoride	1.88	1.0
18.	Silica	99.0	-
19.	Calcium	124.8	200
20.	Zinc	0.89	0.01

 Table: 1 Physico chemical properties of sugar mill effluent

21.	Iron	16.00	1.00
22.	Copper	0.420	0.01
23.	Lead	0.52	0.05
24.	Manganese	0.068	0.01
25.	Oil and grease	19	10

Fig: 1 Germination percentage of Sunflower (*Helianthus annuus L*) under grown different concentrations of sugar mill effluent

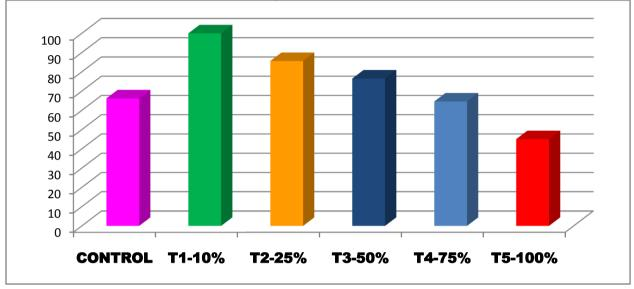
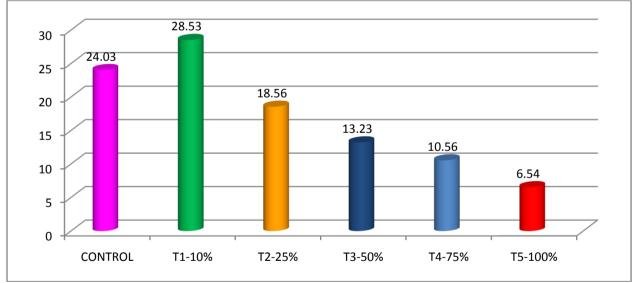
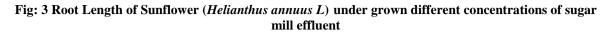


Fig: 2 Shoot Length of Sunflower (*Helianthus annuus L*) under grown different concentrations of sugar mill effluent





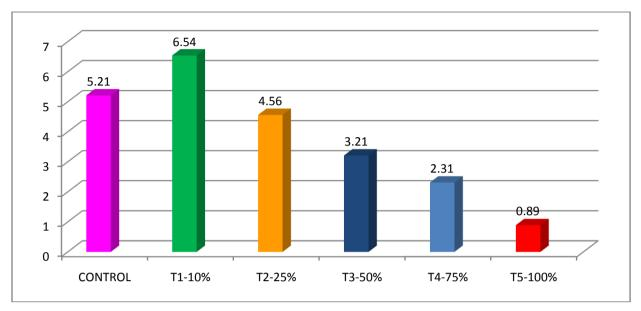
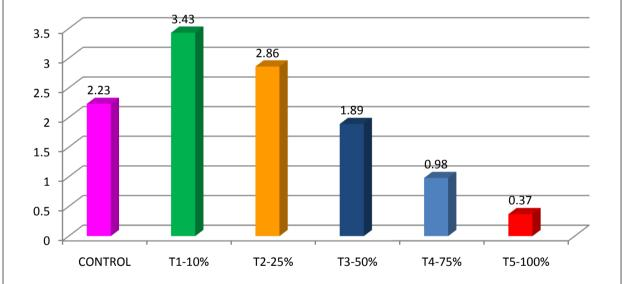
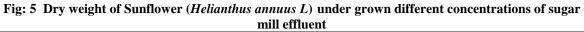


Fig: 4 Fresh weight (mg\Seedlings) of Sunflower (*Helianthus annuus L*) under grown different concentrations of sugar mill effluent





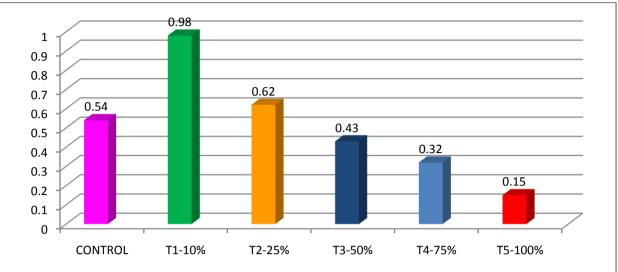
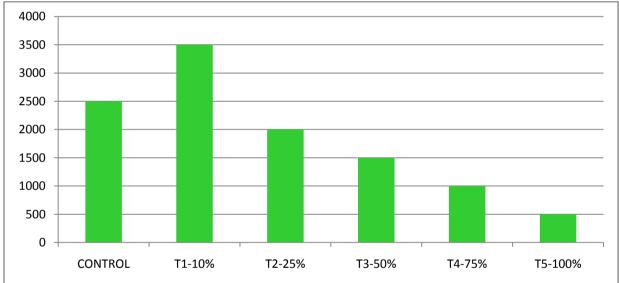


Fig: 6 Vigour index of Sunflower (*Helianthus annuus L*) under grown different concentrations of sugar mill effluent



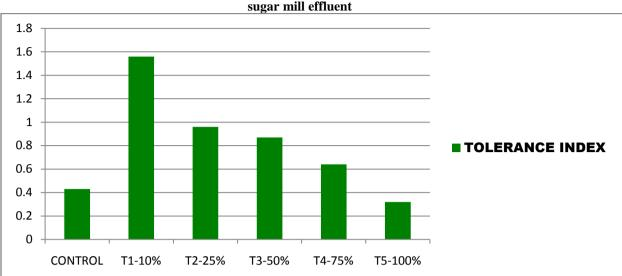
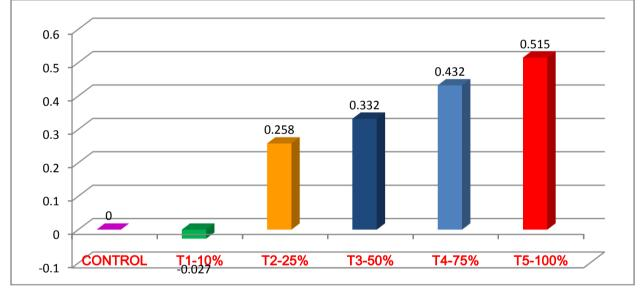


Fig: 7 Tolerance index of Sunflower (*Helianthus annuus L*) under grown different concentrations of sugar mill effluent

Fig: 8 Percentage of Phytotoxicity of Sunflower (*Helianthus annuus L*) seedlings under grown different concentrations of sugar mill effluent



Acknowledgements

Dr. S.MANIKANDAN, one of the writers, is grateful to UGC-SAP New Delhi, India, for awarding a UGC-BSR fellowship to carry out this research. The authors would like to express their gratitude to Professor and Head of the Department of Botany at Annamalai University for providing laboratory space for the research experiments.

IV. Conclusion

According to the findings of the current study, the sugar mill effluent contained more organic and inorganic chemicals than was acceptable for irrigation of agricultural land. Sunflower (*Helianthus annuus L.*) seed germination and seedling growth were stimulated by a sugar mill effluent concentration of 10% compared to other concentrations and control, and these effects gradually diminished as effluent concentrations increased. Moreover, it may be deduced that increased nutrients can also be hazardous and limit seed germination and seedling growth in addition to toxic metals. As a result, sugar mill effluent needs to be diluted in order to reduce its toxicity and because it has the potential to be used as natural fertilizer. Also, following appropriate care and dilution, the lower concentration of effluent can be used for agricultural irrigation.

Abbreviations

- APHA American Public Health Association
- BOD Biological oxygen demand
- COD Chemical oxygen demand
- DAS Days after sowing
- DO Dissolved oxygen
- EC Electrical conductivity
- G % Germination percentage
- HgCl2 Mercury chloride
- mM/hrs Millimole per hours
- ppm Parts per million
- SS Suspended solids
- TDS Total dissolved solids
- TNPCB Tamil Nadu Pollution Control Board
- TS Total solids

References

- Abdul-Baki AA, Anderson JO (1973) Vigour determination in soybean application of dairy manure on germination and emergence of some selected crops. J Environ Qual 3:396–399
- [2]. Adriano DC, Chang AC, Pratt PE, Sharpness R (1973) Effect of application of dairy manure on germination and emergence of some selected crops. J Environ Qual 2:396–399
- [3]. Alam AU, Cough IR, Creger CR (1968) Fatty acid composition of thexanthophylls esters of Tagetes erecta petals. Lipids 3:183
- [4]. Ali HM, Khamis MH, Hassan FA (2012) Growth, chemical compo- sition and soil properties of Tipuana speciosa (Benth.) Kuntze seedlings irrigated with sewage effluent. Appl Water Sci 2:101–108. https://doi.org/10.1007/s13201-012-0027-4
- [5]. APHA (2005) Standard methods for the examination of water and wastewater, 21st edn. American Public Health Association, Washington
- [6]. Augusthy PO, Annsherin M (2001) Effect of factory effluent on seed germination and seedling growth of Vigna radiatus (L.).J Environ Res 22(2):137–139
- [7]. Ayyasamy PM, Yasodha R, Raja Kumar S, Lakshmanaperumalsamy P, Rahman PKSM, Lee S (2008) Impact of sugar factory effluenton the growth and biochemical characteristics of terrestrial and aquatic plants. Bull Environ Contam Toxicol 81:449–454
- [8]. Borole DD, Patil PR (2004) Studies on physicochemical parameters and concentration of heavy metals in sugar industry. Pollut Res 23:83–89
- Brindha K, Elango L (2012) Groundwater quality zonation in a shallow weathered rock aquifer using GIS. Geo-spatial Information Science 15(2):95–104. https://doi.org/10.1080/10095020.2012.714655
- [10]. Buvaneswari S, Damodarkumar S, Murugesan S (2013) Bioremedi- ation studies on sugar-mill effluent by selected fungal species. Int J Curr Microbiol Appl Sci 2(1):50–58
- [11]. Chou CH, Chiang YC, Khan CI (1978) Impact of water pollution oncrop growth in Taiwan. Bot Bull Acadamic Sinica 19:107– 124 Desai BL (1967) Flower description of Tagetes erecta. In: Seasonal flower, Indian Agricultural Research Institute, ICAR Publication,
- [12]. New Delhi, pp 53–56
- [13]. Ezhilvannan D, Sharavanann PS, Vijayaragavan M (2011) Effect of sugar mill effluent on changes of growth and amino acid and protein contents of maize (Zea mays L.) plants. J Ecobiotechnol 3(7):26–29
- [14]. Idan RO, Prasad VM, Saravanan S (2014) Effect of organic manures on flower yield of african marigold (Tagetes erecta L) CV. Pusa Narangi Gainda. Int J Agric Sci Res 4(1):39–50
- [15]. Ingaramo A, Heluane H, Colombo M, Cesca M (2009) Water and waste water eco-efficiency indicators for the sugar cane industry.J Clean Prod 17:487–495
- [16]. Jagannathan R, Venkatraman K, Vasuki R (2014) Bioremediation of sugar mill effluent by immobilized bacterial consortium. Int J Pharm Technol 6(3):7107–7114
- [17]. Kumar V, Chopra AK (2010) Effect of industrial effluent irrigation on agronomical characteristics of two leguminous crops, Phaseolus vulgaris (L.) and Vigna radiata (L.). PhD Thesis, Department of Zoology and Environmental Science, Gurukula Kangri Univer- sity, Haridwar (UK), India
- [18]. Kumar V, Chopra AK (2012) Fertigation effect of distillery effluent on agronomical practices of Trigonella foenum-graecum L. (Fenugreek). Environ Monit Assess 184(3):1207–1219
- [19]. Lakshmi S, Sundaramoorthy P (2000) Effect of sugar mill effluent on germination, seedling growth and biochemical changes in ragi (Elusine corocana Gaertn). Indian J Environ Ecoplan 3(3):501–506
- [20]. Malik S, Bhati H, Kumar D, Kumar V (2014) Germination and seedling growth of Vigna radiata L. under sugar mill effluent stress. Int J Pharm Res Bio Sci 3:54–59
- [21]. Milner C, Hughes RE (1968) Methods for the measurement of primary production of grassland. IBP handbook no. 6. Blackwell, Oxford
- [22]. Mishra V, Pandey SD (2002) Effect of distillery effluent and leachates of industrial sludge on the germination of blackgram (Cicer arietinum). Pollut Res 21(4):461–467
- [23]. Moazzam AK, Shahid SS, Shahzad A, Hamda A (2012) Growth and yield responses of pearl millet (Pennisetum glaucum [L.]

R.Br.) irrigated with treated effluent from waste stabilization ponds. Pak J Bot 44(3):905-910

- [24]. Poddar PK, Sahu O (2015) Quality and management of wastewater in sugar industry. DOI, Appl Water Sci. https://doi.org/10.1007/ s13201-015-0264-4
- [25]. Radosevich S, Holt J, Ghersa C (1997) Weed ecology implications for management. Wiley, New York
- [26]. Rathore NP, Iqbal SA, Pawan KS (2000) Role or sugar industry effluent in agriculture. Indian J Appl Pure Biol 19:91-94
- [27]. Sajani S, Muthukkaruppan SM (2011) Physico-chemical analysis of sugar mill effluent, contaminated soil and its effect on seed germination of paddy (Oryza sativa L.). Int J Pharm Biol Arch 2(5):1469–1472
- [28]. Salem MM, El-Amir S, Abdel-Aziz SM, Kandil MF, Mansour SF (2000) Effect of irrigation with sewage water on some chemical characteristics of soils and plant. Egypt J Soil Sci 40:49–59
- [29]. Saranraj P, Stella D (2012) Effect of bacterial isolates on reduction of physico—chemical characteristics in sugar mill effluent. Int J Pharm Biol Arch 3(5):1121–1128
- [30]. Saurabh S, Shailja P (2014) Physico-chemical analysis of sugar mill effluent and their impact on changes of growth of wheat (Triticum aestivum) and maize (Zea mays L.). J Environ Sci Toxicol Food Tech 8(4):57–61
- [31]. Saxena C, Madan S (2012) Growth response of Solanum melongena in three different adsorbents irrigated with sugar mill effluent. J Agric Bio Sci 7:325–329
- [32]. Sebastiani L, Scebba F, Tognetti R (2004) Heavy metal accumulation and growth responses in poplar clones eridano (Populus deltoides 9 maximowiczii) and I–214 (P. 9 euramerilana) exposed to industrial waste. Environ Exp Bot 52:79–88
- [33]. Selvakumar S, Chandrasekar N, Magesh NS, Kaliraj S (2014) Ground- water quality and its suitability for drinking and irrigational use in the Southern Tiruchirappalli district, Tamil Nadu, India. Appl Water Sci. https://doi.org/10.1007/s13201-014-0256-9
- [34]. Sharma P, Dubey RS (2005) Lead toxicity in plants. Braz J Plant Physiol 17(1):35-52
- [35]. Shiva Kumar D, Srikantaswamy S (2015) Evaluation of effluent quality of a sugar industry by using physico- chemical parameters. Int J Adv Res Eng Appl Sci 4(1):16–25
- [36]. Singh G, Bhati M (2005) Growth of Dalbergia sissoo in desert regions of western India using municipal effluent and the subsequent changes in soil and plant chemistry. Bioresour Technol 96:1019–1028
- [37]. Singh HP, Schiva T, Zabeltetz C, Von Dadlani NK (2001) An integrated approach for small scale greenhouse floriculture in India. FAO, New Delhi, 203 p
- [38]. Siva Santhi K, Suja pandian R (2012) Effect of sugar mill effluent on seed germination of peanut (Arachis hypogaea) and Green gram (Vigna radiate). Int J Pharm Chem Sci 1(2):804–806
- [39]. Sundaramoorthy P, Chidambaram ALA, Sankar Ganesh K, Rajesh M (2006) Growth response on paddy (Oryza sativa L.) for sugar mill effluent irrigation. Pollut Res 25(4):749–752
- [40]. Suresh B, Abraham K, Damodharam T (2014) Effect of sugar industry effluent on changes of growth and biochemical contents of Capsicum annuum L. Adv Appl Sci Res 5(5):305–309
- [41]. Turner RG, Marshal C (1972) Accumulation of zinc by subcellular root of Agrostis tannis sibth in relation of zinc tolerance. New Phytol 71:671–676
- [42]. Vaithiyanathan T, Soundari M, Sundaramoorthy P (2014) Response of black gram (Vigna mungo L.) to sugar mill effluent treatment. Int J Res Bot 4(1):15–18
- [43]. Vijayaragavan M, Surshkumar J, Natarajan A, Vijayarengan P, Sharavanan S, Prabhahar C (2011) Soil irrigation effect of sugar mill effluent on changes of growth and biochemical content of Raphanus sativus L. Curr Bot 2:09–13
- [44]. Vinod K (2014) Sugar mill effluent utilization in the cultivation of maize (Zea mays L.) in two seasons. J Waste Manag 12. https:// doi.org/10.1155/2014/408509
- [45]. Vinod k, Chopra AK (2014a) Fertigational effects of sugar mill effluent on agronomical characteristics of high yield cultivar of sugarcane (Saccharum officinarum L.) in two seasons. Acta Adv Agric Sci 2(9):17–39
- [46]. Vinod K, Chopra AK (2014b) Pearl millet (Pennisetum Glaucum L.) response after ferti-irrigation with sugar mill effluent in two seasons. Int J Recycl Org Waste Agric 3:67. https://doi.org/10.1007/s40093-014-0067-x
- [47]. Whittemore DO, Greggor KMM, Marotz GA (1989) Effects of variations in recharge on groundwater quality. J Hydrol 106:131– 145
- [48]. WHO (2004) Guidelines for drinking water quality, 3rd edn. World Health Organization, Geneva